

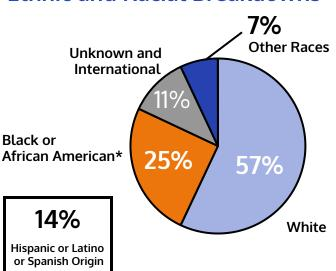
Enrollment Highlights

Fall 2020



NOTE: Definitions for all categories can be found here.

Ethnic and Racial Breakdowns



*Students (not F-1 International students) who identified themselves as "Black or African American" alone or in combination with another race.

First Generation



From Appalachian Regional Commission (ARC) Appalachian Counties



NOTE: Twenty percent (20%) are from At-Risk and Distressed Appalachian Counties.

Non-Traditional

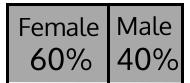


Students with International Experience*



*All students who are classified as "F-1 International" and other students who are classified as "Permanent Residents" (students who may be asylees or refugees).

Sex



Headcount



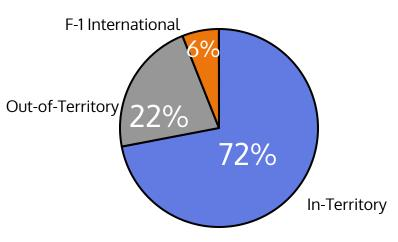
Degree-Seeking



*The non-degree program was suspended for Fall 2020 due to the COVID-19 pandemic.

Non-Degree-Seeking*

Territory



Students represent:

41 States

2 U.S. Territories

64 Countries other than the United States