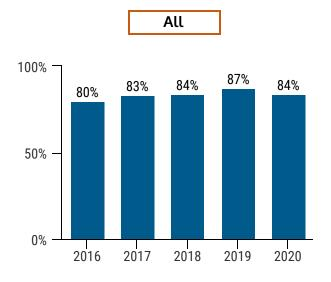
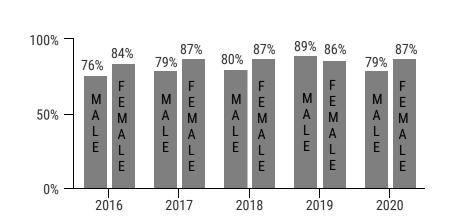


## First-to-Second Year Retention Rates for First-Year and Transfer Students



NOTE: Definitions of all categories can be found here.



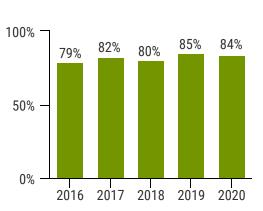


By Birth Sex

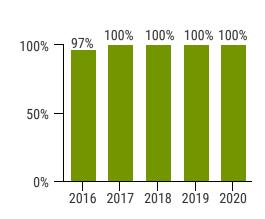
African-American

100% 79% 84% 88% 90% 84%

50% 2016 2017 2018 2019 2020

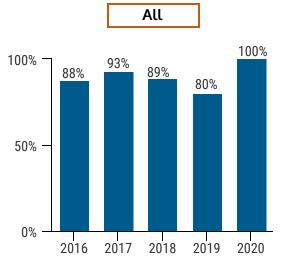


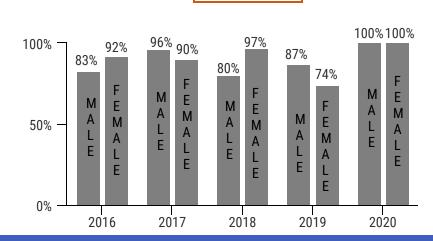
**All Other Domestic** 



F-1 International

## TRANSFER STUDENTS





By Birth Sex